

Departure Day

Tuesday | May 27th, 2025 | 29th Dhul Qa'dah

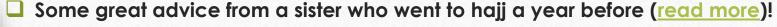


Important Reminders


- Please make sure you have all your medications and all your hajj essentials.
- □ Please make sure to make **two (hard and digital) copies of your passport, visas** and green card (if applicable).
- Please make sure mark your **bags clearly** with the tag (**write your group number**) as well as for extra measure, using packaging tape and a sharpie (**write your group number!**).
- ☐ Take a picture of your bags as incase they get delayed or lost in the transite
- □ Please keep the **Ithraa Alkhair Necklace / Adam Travels Necklace with ID** handy. It'll be easier for Ithraa Alkhair to spot you when **you land at Medina** iA.
- □ Please have keep your **meningitis record** handy as well. The airport staff will check when you land at Medina iA.
- Keep a carry-on with extra and important items so in case your bag gets delayed or lost, you have what you need with you.
- Pro Tip: Please have a shopping plan / checklist to limit your stress during the journey.
- Lastly, do remember your dua of traveling! We ask Allah to bless this journey of goodness, and lighten this journey for us and make its distance easy for us. Ameen.

Departure Day

Tuesday | May 27th, 2025 | 29th Dhul Qa'dah




- #1 takeaway from Hajj is that your experience will be unique to you. Every experience you have is customized for you by Allah swt. You will have ease in some areas where others have difficulty, and difficulty in some areas that are a breeze for others. Two people in the same flight, same package, same hotel room will have different experiences.
- There's a lot of waiting and delay throughout the Hajj journey that is outside your control: waiting to get on your transport and for it to start moving, stuck in traffic, routes blocked, elevators taking forever, long lines for bathrooms and food, bus service is delayed, etc etc. This is all part of the experience so try not to get frustrated and just keep dhikr on your tongue at all times.
- Strongly advise that you prepare for your journey as if you're traveling alone know the locations of your hotel, Mina, arafat, muzdalifa, jamaraat, haram. Familiarize yourself with haram entrances and exits and the clocktower area. Know exactly what to do on each day of Hajj.
 Carry your own cash. Even if you're traveling with husband/family/group, you never know when you might get separated, or phone stops working, or husband gets sick, or or or.



Departure from Washington DC, Dulles Intl.

Tuesday, May 27th, 2025 | **Departure from IAD (Washington, DC)**



- ☐ Arrive at the Dulles International Airport ~ three (3) hours prior! DON'T MISS YOUR FLIGHT!
 - The check-in desk open 3 hours before our flight time (SV36) which is 6:50 PM ET.
 - You need your passport of course but they may also they ask for the Hajj visa.
 - Please arrive at the airport around 2:30 PM. It's better to be there early than risk losing the flight.
 - ❖ We will plan to a quick unofficial Meet & Greet around our departing gate around ~5:30 PM.
 - Asr comes in at 4:58 PM! Please pray Asr (qasr prior to boarding the plane). There is a shared interfaith prayer room in the terminal near Gate A32.
 - Pro Tip: You may not have network after boarding. The phone signal rarely works the moment you board the aircraft. We recommend texting your family, friends, and others prior getting on.
 - Pro Tip: Do pack a pair of change of clothes in your carry-on incase luggage gets delayed.
- Salawat in the Plane!
 - Maghrib and Isha would be easier to know when it comes in. When it is dark out, should be able to pray Maghrib and Isha (qasr).
 - Since we are on Saudi Airlines, we have a proper musallah in the back of the plane. Please go ahead and pray the salawat there.
 - Fajr is a bit more complicated. The on-screen display in the seats may give you this time if you check the flight map or you can also ask the flight crew as well.
- Try to rest and please enjoy the flight! May Allah bless our travels!

1st Dhul Hijjah

Part 1

Daily Itinerary – 5/28 [Day 1]

Wednesday, May 28th | 1st Dhu al-Hijjah | Arrival in Jeddah



Arrive at the Jeddah International Airport via Saudi Airlines

- We arrive at Jeddah Airport at 2:40 pm insha' Allah. We will be taking off for Medina at 4:40pm.
- After we deboard, we'll gather as a group, head to customs first, and then to the departing gate.
- We will proceed to the customs; enroute your immunization record will be checked by the airport staff.
- Keep your ticket/visa/passport ready!
- After our arrival stamps, we may need to pick up your bags and put them in the transit belt.
- Arrive at the gate and wait together until the boarding. And insha' Allaah, we then depart for **Medina!**
- As we wait, we may also pray Dhuhr and Asr if we haven't prayed already.

Arrival at Medina Prince Mohammad Bin Abdulaziz International Airport

- Please deboard and proceed to the customs. You will only need your passport. Keep a visa copy in case.
- After all of you have claimed your luggage, we will exit the luggage area and head towards the entrance.

Meet and Assist with Ithraa Alkhair Team:


As we exit the baggage claim (you are still at the airport), we will locate the booth of Ithraa Alkhair, and head to them for our next step (i.e. bus to the hotel)

1st Dhul Hijjah

Part 2

Daily Itinerary - 5/28 [Day 1]

Wednesday, May 28th | 1st Dhu al-Hijjah | Arrival in Medina

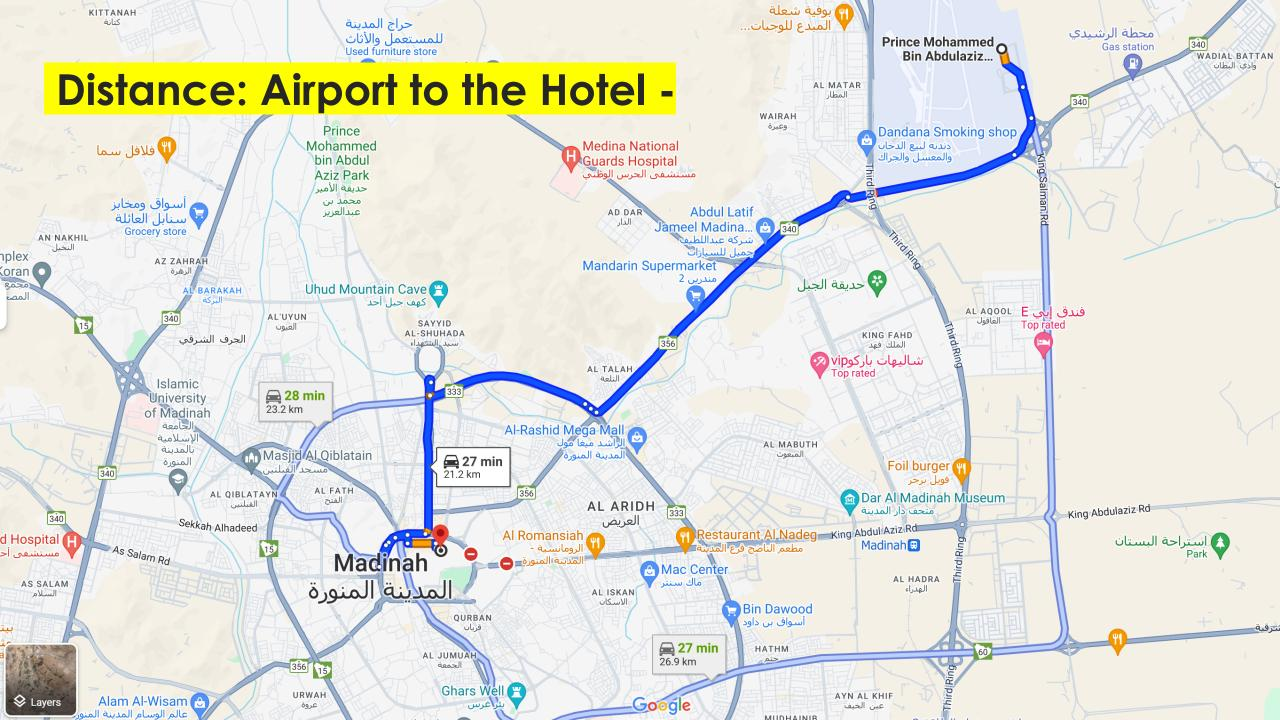


Lost Luggage:

- If you lost your luggage, file a claim with the airlines and then give the tag to either Ithraa Alkhair team or Adam Travels and they will follow up with you.
- Departure to the Dar Aleiman Alharam Hotel Medina
 - After all of you have claimed your luggage, exit, and follow me to our bus.
 - We will load the bus (we will have staff to do so) and depart for **Dar Aleiman Alharam** hotel. **Service Tip:** It is customary to give tips to the drivers and the staff of the bus some money as they are really paid minimum wage, and these drivers and staff really count on these tips.

Please Note: Please do not pay individually. You should give the money to the group leader (or Adam Travel Staff). We recommend a tip of at least 10 SAR. You can also use \$\$ (~\$3).


- Arrive at Dar Aleiman Alharam Hotel Medina
 - When we arrive at the hotel, we will deboard and with the staff's assistance we'll unload luggage.
 - Please follow us to the lobby for your room keys, wifi access, breakfast area, and prayer times.
 - Please proceed to your rooms, unpack, and freshen up, and enjoy the city of the Prophet of Allah (S).
- Lastly, enjoy the daily prayers at the Haram. We may do a quick tour of what's around if there is a demand.



Part 3

Daily Itinerary – 5/28 [Day 1]

Wednesday, May 28th | 1st Dhu al-Hijjah | Arrival in Medina



Worst-Case Scenario:

- Imagine a scenario where there is no meet and greet. What do you do!
- First, I don't believe this would be the scenario, but as a worst-case scenario, here is what do you can do.
- Gather with people that maybe going through the same and problem-solve together!
- If you are in Medina, you have a lot of options.
 - * You can just grab a cab on your own; you can Uber (yes Uber works!); you can reach out to Rami on the group chat; the contact you will be given from Ithraa Alkhair, etc...
- If you are in Jeddah, you have similar options for cab or uber, it will be appropriately priced of course but you can share among several folks. You can also go to the train station and book a train.
- The focus is to not panic and have the mindset to solve the problem on hand at that time.

Daily Itinerary - 5/29 [Day 2]

Thursday, May 29th | 2nd Dhu al-Hijjah | Sightseeing Tour in Medina



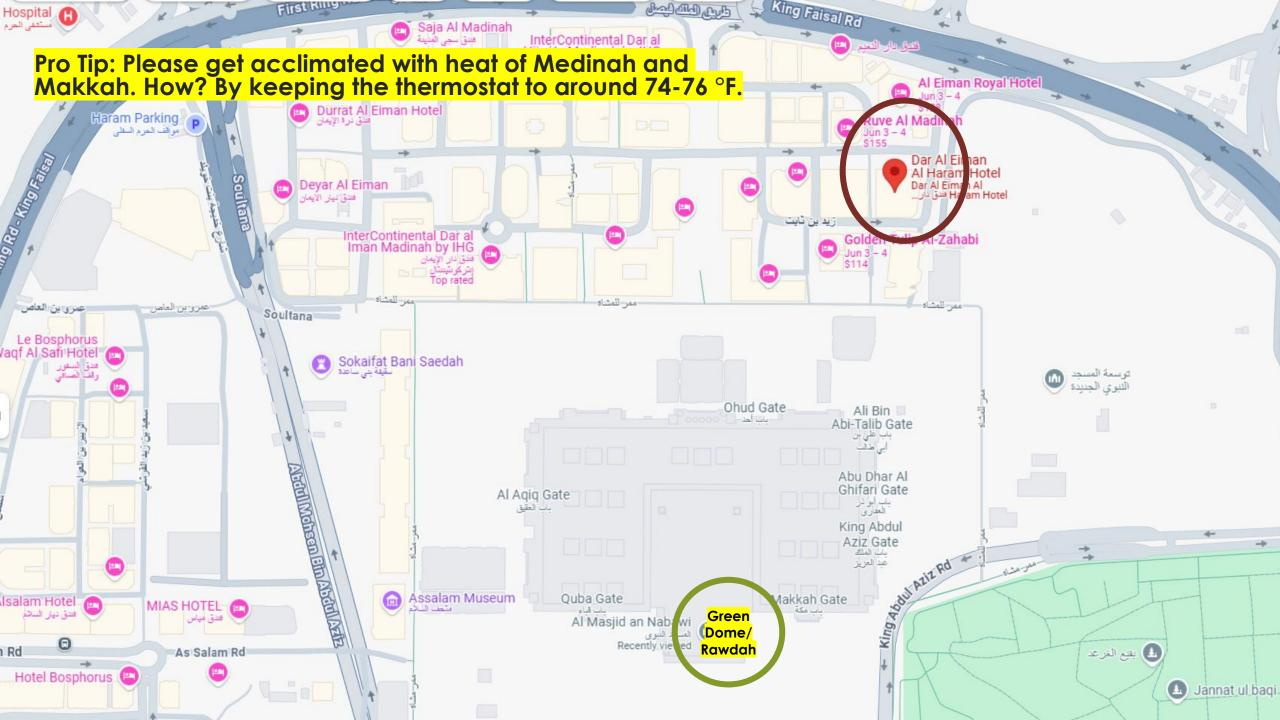
Please enjoy the five daily prayers at the Haram

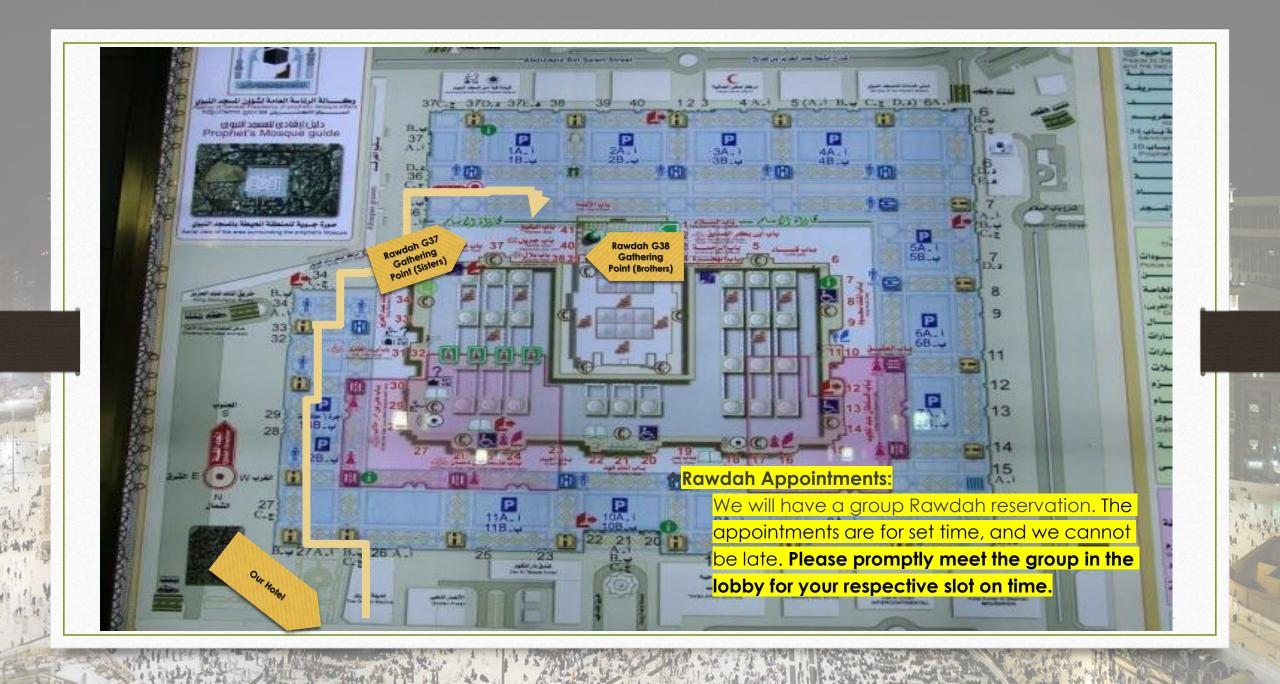
- You may also reach me via WhatsApp at any point if available.
- Please Note: We will be using WhatsApp intensively during this trip.

Sightseeing (Mazarat/Ziyarat) in Medina after Asr (TBD: 5:45 pm – 8:00 pm)

- ❖ We will leave for the Sightseeing Tour immediately at ~ 5:45 pm [Times TBD]. Please be in the lobby ready to go right after Asr by 5:35pm.
- * We usually do this tour after Fajr but because of all the travels, we'll push it to after Asr iA. We will be visiting the following sites in Medina
 - Mount Uhud
 - Masjid Quba
 - If time permits: Ethiq Well, Qiblatain, & Almustathel Garden
- Service Tip: We recommend, 15SR (\$4)/person to be given to group leader for the bus driver.
- This is an optional group activity. Please join us especially for the 'umrah' reward at Quba!

"Our Lord, and make us Muslims [in submission] to You and from our descendants a Muslim nation [in submission] to You." – Surah Al Bagara 128





Daily Itinerary – 5/30 [Day 3]

Friday, May 30th | 3rd Dhu al-Hijjah | **Jumu'ah in Medina!**



- Please enjoy the five daily prayers at the Haram (especially Juma)
 - To attend Juma in the Haram, you need to be in the haram at 8/9am!.
- Umrah & Hajj Workshop (after Dhuhr prayer)
 - Ust. Hassan will be conducting pre-Umrah Workshop today!
 - * We will inform you of the location via Whatsapp insha' Allaah (and hopefully during Mazarat)
 - Access the **How to Put on Ihram?** reference video here: click here
- Preparing for Makkah Departure & Sending our Luggage ahead
 - We are taking the bus to Makkah insha'Allaah. However, we may not be able to fit all our bags in our bus. Therefore, we will be **sending our luggage (suitcases) in a cargo truck ahead** of us.
 - Please pack your larger suitcases and make sure a clear label is in on them with your <u>name</u>, <u>phone</u>, and <u>U.S. address</u>. Also, mark your luggage with "Your Group Number" Ithraa Alkhair'.
 - And we will put them outside our rooms, in front of the door or next to the wall in the lobby for bellman pickup. Please have the bags out by Fajr in the morning (Saturday).
 - Please do not pack medicine or absolute necessities in the suitcases. Keep them with you!
 - You may take a carry-on or personal item with you. | Pro Tip: Use the drawstring backpack!





JOURNEY OF A LIFETIME


Click Here to Access the Umrah Guide

With UST. HASSAN











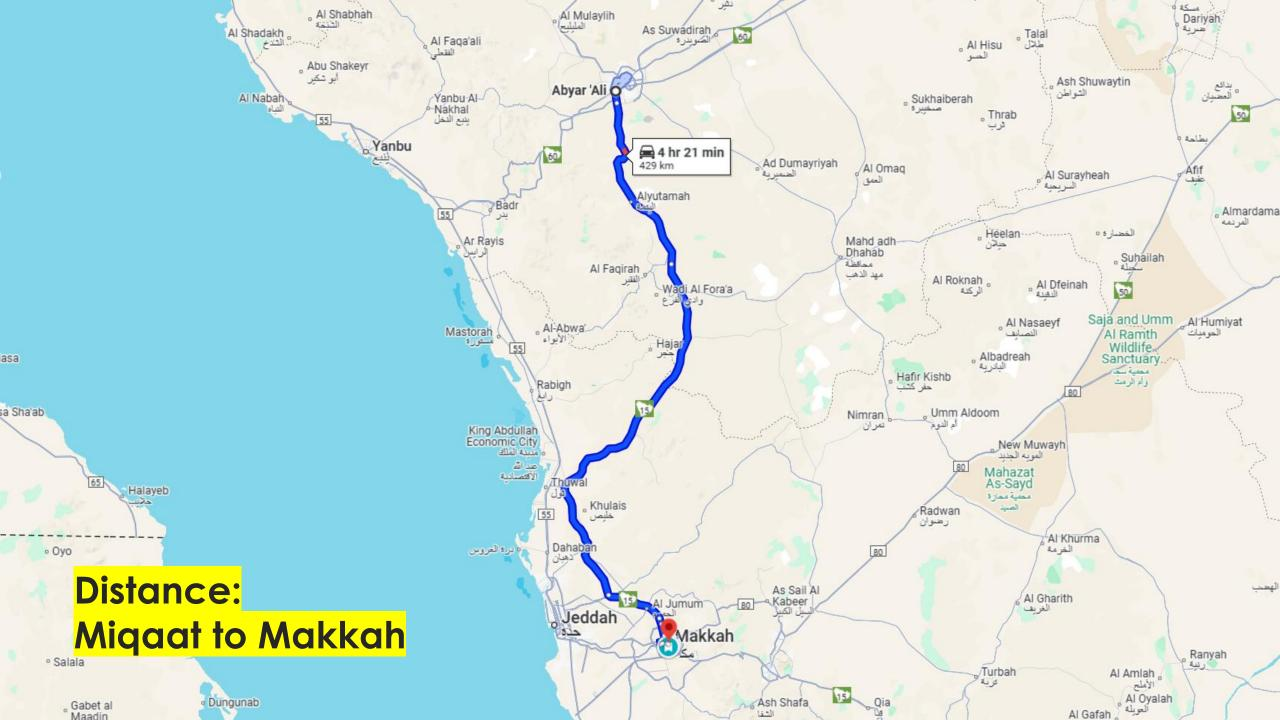
Part 1

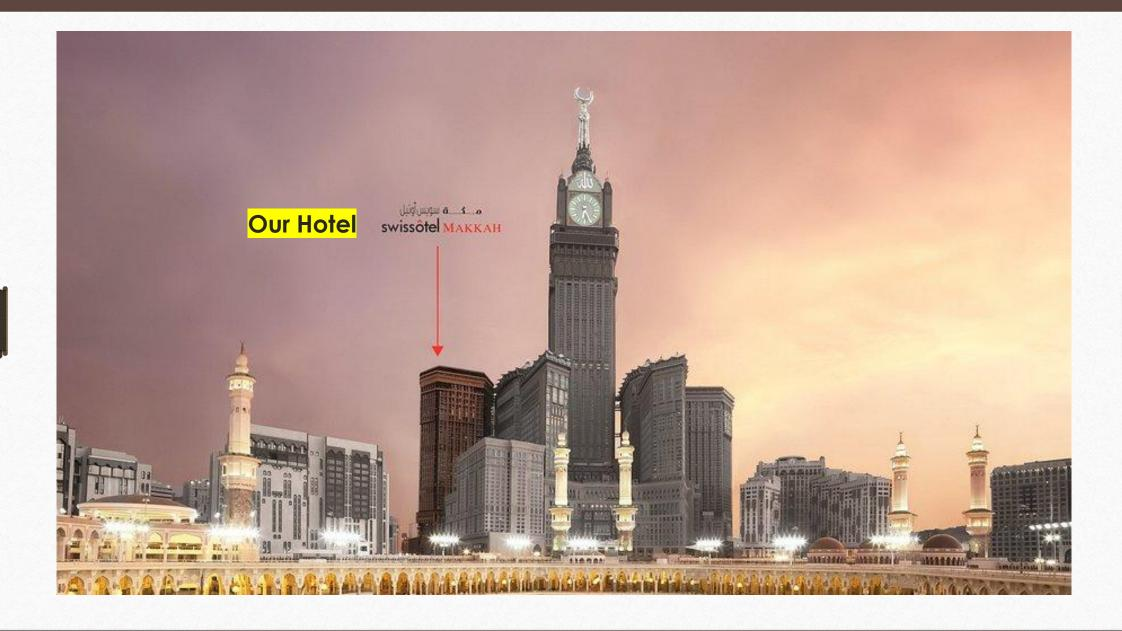
Daily Itinerary – 5/31 [Day 4]

Saturday, May 31st | Transfer to Makkah & Perform Umrah



- Luggage Transfer (~ Fajr)
 - Please put your larger labeled luggage out by Fajr as discussed we'll confirm the time.
 - Place them in front of the door or next to the wall in the lobby for bellman pickup. If you are in a suite with multiple rooms, put it outside next to the main entrance/hallway door.
 - Please do not pack medicine or other absolute necessities in these suitcases.
- Board the Bus to Migaat before noon (est. 10:00 am)
 - Put on the ihram (without the intention) and gather your belongings.
 - If we are leaving at 10:00 am, we will start loading and boarding the bus around 9:30 am and head out for Migaat by 10:00 am. It's about 20 -20 min drive.
 - If it is an earlier time or a bit later, be in the lobby 30 mins ahead in ihram with your bags.
 - At this time, you still haven't made the intentions yet, this will be done at the Miqaat.
 - We will stop at Migaat and make our intentions.
 - To make the intention, say: "Labbayka, In response to your call O Allah, I perform Umrah"
 - And then continue to make talbiyah throughout until we reach Makkah and start tawaf.
 - We will do our best to make a stop or two, but the hope is to get to Makkah sooner, preferably before 9 10pm insha'Allaah.





Part 2

Daily Itinerary – 5/31 [Day 4]

Saturday, May 31st | Transfer to Makkah & Perform Umrah



- Please don't forget any of your belongings you brought on the bus!
- Upon arrival, we will deboard the bus similar to how we did in Medina.
- Please take your carry-on and personal items, and follow us to the lobby for your room keys, wifi access, meal times & location, and **group umrah time**.
- Please proceed to your rooms to lightly unpack and to freshen-up.

Umrah Times

In the past, we would wait to do Umrah until after Isha. But since we are leaving to Mina early the next day, we will insha' Allaah plan to do Umrah soon after we arrive (after some rest).

Road to Umrah Mabroor!

- At the given group umrah time, we will meet in the lobby and proceed together to the Haram. If you wish to join us, please note we will leave 10mins after the given time.
- After we are able to enter the haram (tawaf area has a max occupancy) we will pray any missed salah together and continue the umrah rites starting with the tawaf.
- After the tawaf, sai, & shave/cutting of the hair, you have completed the Umrah requirements, therefore, are able to exit out of the state of ihram. **Umrah Mabroor!**
- P.S. For those who wish to go to Umrah themselves, you are welcome to go anytime.



Daily Itinerary – 6/1 [Day 5]

Sunday, June 1st | 5th Dhu al-Hijjah | Recover & Enjoy the Prayers in Makkah!



- Please enjoy the prayers at the Haram.
 - Breakfast and dinner are provided at the hotel.
 - No group plans scheduled for this day.
 - This is your day aH, enjoy the Haram and may Allah accept from us all!
- ☐ Tip: Take the day to recover and enjoy the haram!

Daily Itinerary – 6/2 [Day 6]

Monday, June 2nd | 6th Dhu al-Hijjah | **Hajj Workshop & Aziziyah Transfer Prep!**



- Please enjoy the prayers at the Haram.
 - Breakfast and dinner are provided at the hotel.
 - We will be checking out from our Makkah hotel and moving to Aziziyah Hotel tomorrow so maximize today.
 - This is your day aH, enjoy the Haram and may Allah accept from us all!
- Hajj Workshop & Azziziyah Transfer Preparation
 - Ust. Hassan will be conducting Hajj Workshop today!
 - ❖ We will inform you of the location via Whatsapp insha'Allaah
 - * Access the **How to Put on Ihram?** reference video here: **click here**
 - The exact time for our departure will be communicated prior (most likely ~ 11 am).
 - ❖ We might have two busses to transfer us to the Aziziyah Hotel or a cargo truck setup like Medina to Makkah. This, however, should be a short ride (~30 mins).
- □ Tip: Take this time to maximize your time at the haram while also maintaining your strength for the Hajj journey!





JOURNEY OF A LIFETIME


Click Here to Access the Hajj Guide

With UST. HASSAN












Daily Itinerary – 6/3 [Day 7]

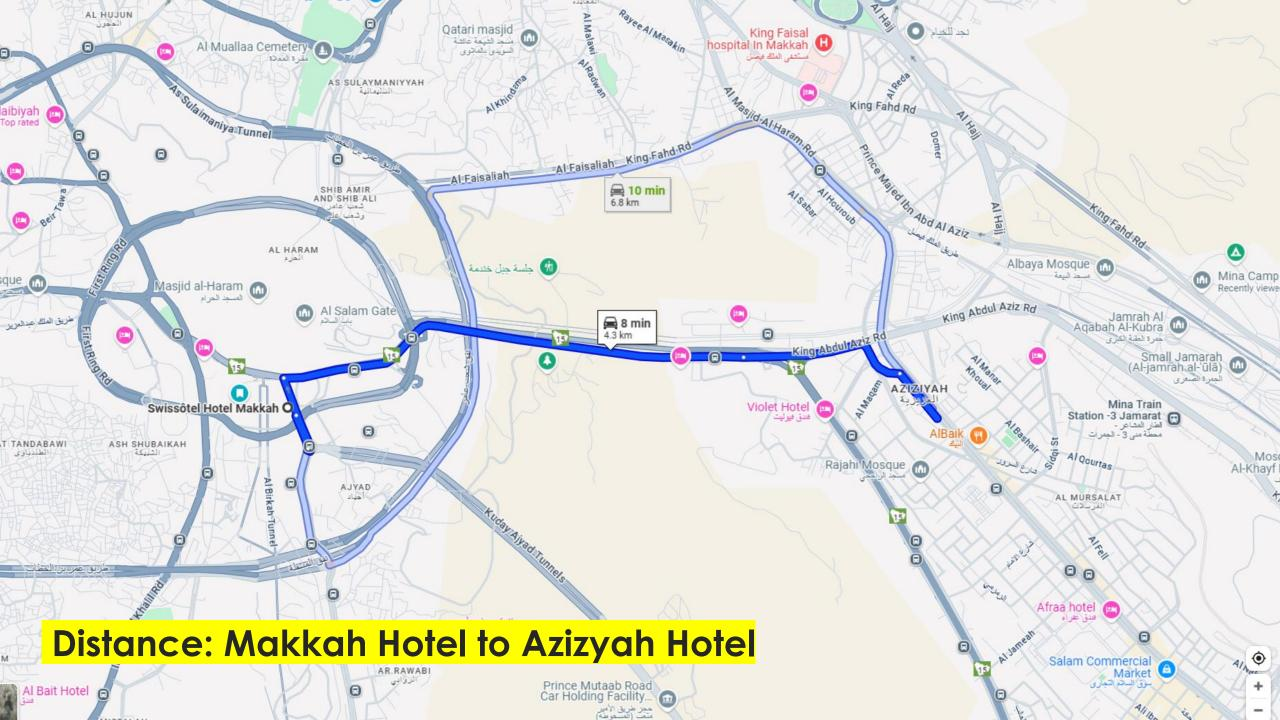
Part 1

Tuesday, June 3rd | 7th Dhu al-Hijjah | **Transfer to Aziziyah & Preparation for Mina**



Aziziyah Transfer from Swissotel Hotel

- Similar to Medina to Makkah, we will ask everyone to come down at a certain time.
- ❖ We will meet in the lobby, ready to checkout and board the bus to our hotel in Aziziyah.
- We will load the buses and head to Aljaber Towers Hotel in Aziziyah.
- It should be around 30 mins ride, less if there is no traffic.
- Once we arrive at our Hotel, we will repeat the arrival process we have done before when arriving in Medina and Makkah.
- As before, you will get your keys, meal times, lay of the land, wifi access, etc...
- After you get settled, it is time for you to start preparing for Hajj as we will be moving to Mina tomorrow insha' Allaah.
- * We may get together for a short walk around to get acquainted with what's around.
- Remember to pin the location to be used throughout the remaining days we are here.









Daily Itinerary – 6/3 [Day 7]

Part 2

Tuesday, June 3rd | 7th Dhu al-Hijjah | **Transfer to Aziziyah & Preparation for Mina**



Mina Preparation

- * The exact time for our departure will be communicated prior (most likely ~ 11 am).
- Please use the checklist provided and prepare your hajj backpack as needed.
- Remember, you have access to the hotels during the Days of Hajj (10th, 11th, & 12th).
- Please do not forget your medications!

"P The following items are a **must**: <u>UV protective umbrella</u>, <u>sunglasses</u>, <u>SPF50</u>

<u>sunscreen</u>, <u>cooling towels</u>, <u>visor</u>, <u>Liquid IV unscented body wipes</u>, <u>over the door hook</u> for bathrooms bc not all bathrooms have a hook to hang stuff on, <u>misting fan</u>, tote bag/plastic bag to carry toiletries to the bathroom, <u>drawstring bags</u> to carry footwear, <u>unscented soap</u>, unscented chapstick, <u>pocket tissues</u>, cotton swabs, ziploc bags for pebbles and extras just in case, scissors for cutting hair, laundry bag, snacks, <u>universal travel adapter</u>. I recommend this <u>Anti-chafing balm</u>, although you could just use vaseline."

THE SACRED JOURNEY

What it takes to complete the holy pilgrimage of Islam



The pilgrim enters Makkah and expresses the intention to perform Hajj.

5 10 ZH Mecca 11 - 13 ZH It is then obligatory for the pilgrim to circle the Kaaba 7 times ,whilst reciting prayers, in what is known as Tawaf.

The pilgrim will then pass between the hills of Safa and Marwah 7 times.

Finally, Pilgrims can return to Makkah and the holy Masjid al-Haram to perform the farewell Tawaf (circling of the Kaaba). Pilgrims will then make their way back to Makkah where the Tawaf will be performed and prayers will be offered.

The crossing between the hilltops of Safa and Marwa is also completed 7 times. 11 - 13 ZH

Pilgrims also drink from the Zam-Zam well

Having returned to Mina, Male pilgrims proceed to stone 3 pillars representing the devil

Pilgrims usually stay in Mina to offer prayer for a few days.

11 - 13 ZH 13 ZH 10 ZH

Pilgrims will then make their way to Mina, a short distance away, to perform 5 prayers starting with Zuhr in the afternoon and ending with Fajr in the early hours of the morning.

Here, male pilgrims will perform the stoning of the devil ceremony where pebbles are thrown at a stone pillar.

An animal sacrifice, whose meat is to be distributed to the poor, is also made.

9 ZH

Muzdalifah

Here, pilgrims will collect pebbles needed for the "stoning" ceremony.

Before the sun rises, Pilgrims will set off back to Mina.

Pilgrims will make their way to Arafat and time will be

devoted to prayer.

The 5 stages of Hajj

1. Start of the main pilgrimage

2. Prayers at the Plain of Arafat

3. Pilgrims sleep at Muzdalifah

5. Return to Mecca

4. Jamaraat - stoning the pillars

When the sun sets, pilgrims will leave Arafat for Muzdalifah.

Arafat

The required pilgrimage dress:

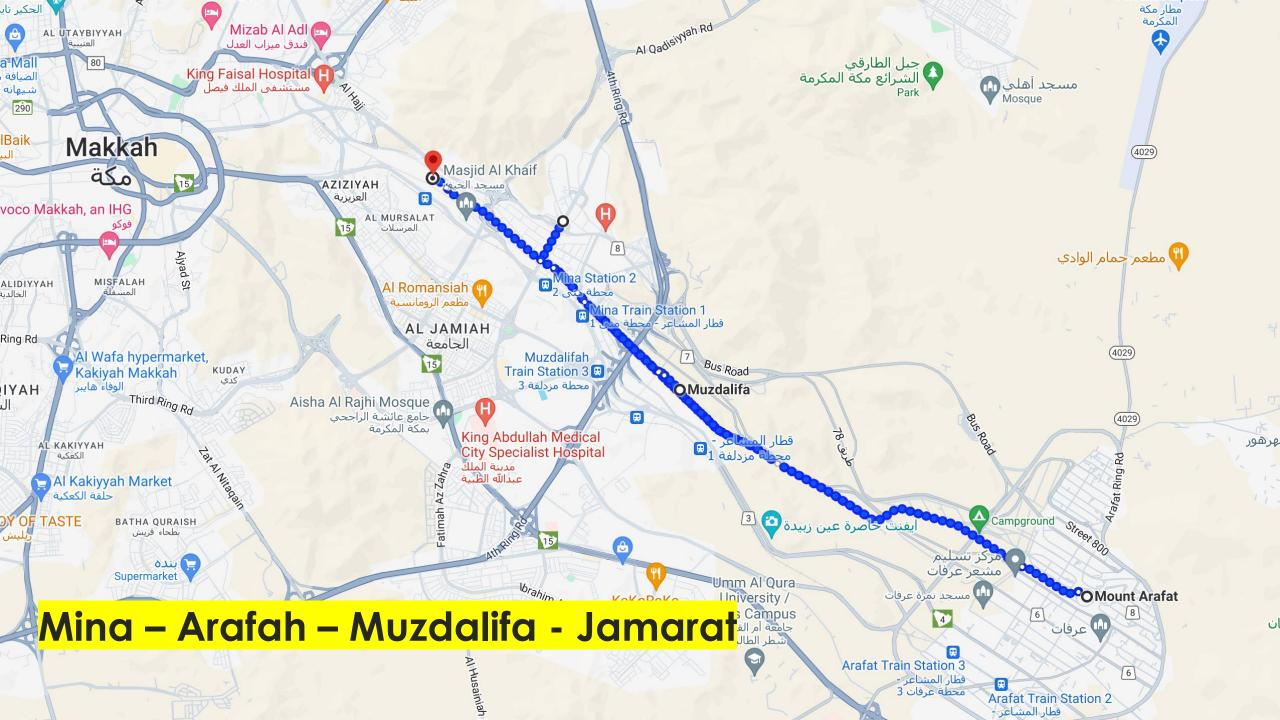
Men wear two white cloths, one of which covers the body from the waist down, and one that is gathered around the shoulder, this is known as an "Ihram"

Women usually wear a simple white dress and headscarf, or their own native dress. Any garment which covers her so she is dressed modestly.

The required pilgrimage dress is a symbol of purity and equality.



Source : Ministry of Hajj KSA

















8th Dhul Hijjah

Daily Itinerary – 6/4 [Day 8]

Wednesday, June 4th | Day of Tarweyah (Departing to Mina)



Departing to Mina from Al Jaber Tower Hotel!

- ❖ At the given time, we will meet in the lobby with your ihram on & hajj backpack/carry-on.
- Please put on the ihram (with intention) prior to meeting us in the lobby.

Arriving at Mina

- We will board our bus and proceed to Mina. (est. 45 minutes due to traffic)
- After we reach the Mina camps, please follow us to our specific camp.
- We will lead you to our tent, identify the prayer space, coolers, and the buffet area.
- Once we arrive, make sure to drop pin using your favorite map app!
- For all the prayers in Mina, we'll shorten but not combine.

Day of Tarweyah (at Mina)


- Throughout, I will be there with you. We will continue the adkar and talks at Mina. The talks will take place in our tents.
- After Asr, we may take a short tour so we are familiar with the camp and identify ours for directions purposes. There will be dinner served at the buffet area.
- After dinner, join us for Maghrib and later Isha.
- Lastly, please rest for a very important day tomorrow, the Day of Arafah.

"And remember Him, as He has guided you, for indeed, you were before that among those astray."



Daily Itinerary – 6/5 [Day 9 - Morning]

Thursday, June 5th | **9th Dhul Hijjah** | **Day of Arafah**



Morning at Mina & Departing to Arafah in a Bus

- We will pray Fajr at Mina and have breakfast. The plan is to leave for Arafah after breakfast.
- The way it will go, the announcement will come. All the groups in mina camps are getting ready to head out. We will meet at a designated spot outside our camp, board the bus and then proceed to our Arafah tents.
- A rule of thumb, at these crucial movements, do your best to be attentive to our instructions. This is the time you should be ready to head out soon. Once we announce, we must as a group, come together, with our stuff, and together board the bus and head to Arafah.
- Remember, everyone is trying to head to Arafah, so there will be lines, and wait times, etc.. so please enjoy the process, make dua, and keep up with the group to the best of your ability.

Day of Arafah


- After we arrive, we will walk as a group to our assigned tent.
- We will identify key areas, such as bathrooms, buffet area and other spots you can be.
- After we are settled, please spend time connecting with and asking Allah, this is the day.
- We will have the khutba of Arafah and pray Dhuhr and Asr, we will combine and shorten.
- There will be lunch served at the buffet area as well.
- We will continue our worship and Duaa' until about Maghrib time.
- Pro Tip: Do not starve yourself that you are unable to worship. Do not fill yourself that we get tired and just end up sleeping or have to take many breaks for restroom.

9th Dhul Hijjah

Daily Itinerary – 6/5 [Day 9 - Evening]

Part 1

Thursday, June 5th | **9th Dhul Hijjah** | **Night of Muzdalifah**



- Departing Arafah [IMPORTANT: STAY TOGETHER & INFORMED OF ALL ANNOUNCEMENTS!]
 - Right around Maghrib time, everyone we'll be getting ready to depart for Muzdalifah.
 - * We will make our way to the busses. Please stick to the group and follow our group's sign.
 - After we reach the bus area, we will board the bus and head to Muzdalifah.
 - How it should go: After we are informed of our bus's arrival, we'll make the announcement. We'll grab our stuff, get together, and start walking to our assigned bus. We leave on time and get to Muzdalifa together, and we stay together until we head to Jamarat.
 - Please wait in your tent until the we inform you to move outside at take your bus.
 - Pro Tip: Make sure you use the restroom in Arafah!!! In Arafah, we do have the luxury of set bathrooms assigned to each tent. However, in Muzdalifa, its only open public restrooms, so the lines will be extremely long, and they may not be as clean as Arafah. Plan accordingly!
 - ❖ The Arafah to Muzdalifa bus ride can take about 45 min-1.5 hours depending on traffic.
- Night at Muzdalifah
 - When we will arrive at Muzdalifah, we will pick a spot that we can camp at for the night.
 - After we settle, we will pray Maghrib and Isha, we will combine and shorten.

9th Dhul Hijjah

Daily Itinerary - 6/5 [Day 9 - Evening]

Part 2

Thursday, June 5th | **9th Dhul Hijjah** | **Night of Muzdalifah**



- Night at Muzdalifah (Cont.d)
 - * We are not sure if a sleeping bag will be provided by Ithraa Alkhair for you to rest on.
 - ❖ We will also take this time to collect pebbles. If you are unable to find the place, let us help!
 - Please stay together as a group! And inform your leaders if you leave or continue by yourself.
 - The next step after Muzdalifa will be going to Mina for Jamarat.
 - The walk from Muzdalifa to Muaissam Camp is about **1.5 hours.** The bus, however, will start coming after sunrise and the staff will be helping to keep each group on their bus.
 - Expect the wait for the bus to be up to 2 hours.
 - Please plan to walk to Muaissam Camp. Those on wheelchairs, we recommend you wait for the bus.
- Departing for Mina + Jamarat
 - * We will be leaving to Mina in two groups. It could be one, if the majority have the concession.
 - * Midnight Group: This group will leave to Makkah right after midnight (~12:15 am). This group shall consist of those who are accompanying their spouse, mother, sister etc. (mahrams).
 - Fair Group: This group will leave after praying Fair at Muzdalifah (~4:45 am). This group shall consist of those who are bachelors or are not accompanying their spouse, mother, sister etc.

"O you who have believed, fulfill [all] contracts." - Al Mai'da 1



10th Dhul Hijjah

Daily Itinerary – 6/6 [Day 10 - Overview]

Part 1

Friday, June 6th | 10th Dhul Hijjah | Day of Nahr (Eid)



Actions Items:

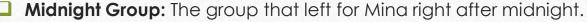
- * We have four rites to do next day (three must be done tomorrow bolded):
 - 1. Stoning of Jamarat Aqaba
 - 2. Sacrifice
 - 3. Hair cut
 - 4. Tawaf Al Ifada (can be delayed to 11th and 12th Dhul Hijjjah)
- If you have done three of the four rites of this day, you can get out of the state of ihram (minor state one restriction still applies which marital relationship).
- Secondly, here is the overview of estimate walk times

Route	Estimated Walk Times
Muzdalifah to Mina Camp	1 hour 30 minutes
Muzdalifa to Jamarat	2 hour 15 minutes
Mina Camp to Jamarat	1 hour 15 minutes
Jamarat Aqaba to Hotel	20 – 25 minutes
Hotel to Makkah	50 minutes – 1 hour

Daily Itinerary – 6/6 [Day 9 – Pre-Dawn]

Part 2

Friday, June 6th | 10th Dhul Hijjah | Day of Nahr (Eid)



- ❖ We will walk to Mina and then rest until Fajr in our camp. The walk is about 1 hour 30 mins.
- You will pray Fajr and can either wait or head to Jamarat for stoning.
- The walk from Muaissam Camp to Jamarat is about 1 hour and 15 mins.
- After stoning of Jamarat Agaba, we have a few options:
 - We can make the walk back to Mina
 - Go to our Hotel in Aziziyah (20-25 mins walk from Jamarat)
 - Get a hair cut
 - Sacrifice is done for you by 8 AM or so.
 - Get out of ihram (minor state) and rest
 - ❖ Go To Makkah for Tawaf and Al Sa'ee (can delay to 11th/12th) (45 mins 1 hour walk)
 - ❖ After Tawaf and Al Sa'ee, you are out of Ihram completely.
 - ❖ Take a public bus back to Mina or walk back to Aziziyah and then walk to Mina
 - *You have to be back in Mina before Midnight and then stay the night
 - Same as the above but go directly to Makkah instead of resting and go to Makkah to do Tawaf al Ifada and Al Sa'ee immediately and then back to the hotel.
 - *After hair cut, assuming sacrifice is done, you are out of ihram completely.

Note: Those who cannot walk, will have stay in Mina. The buses between camps and Makkah are unconfirmed yet. They might have to stay in Mina until departure to Makkah on the 12 Dhul Hijjah.



Daily Itinerary – 6/6 [Day 10 - Morning]

Part 3

Friday, June 6th | 10th Dhul Hijjah | Day of Nahr (Eid)

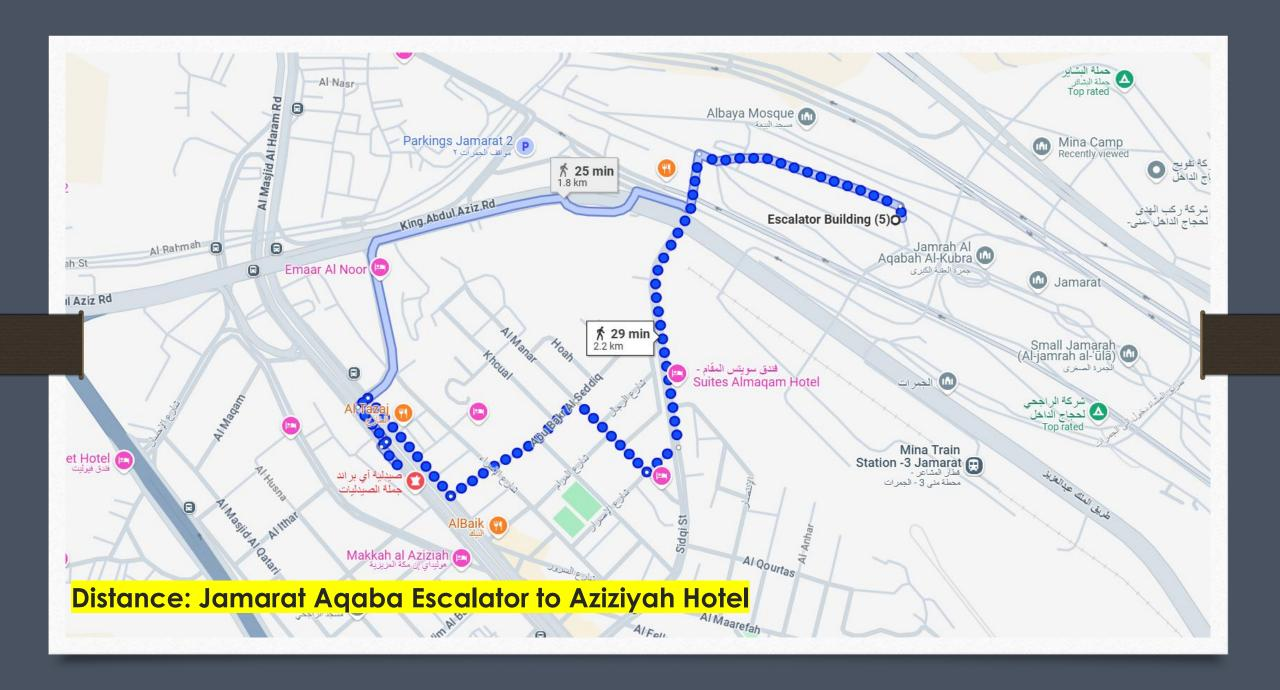


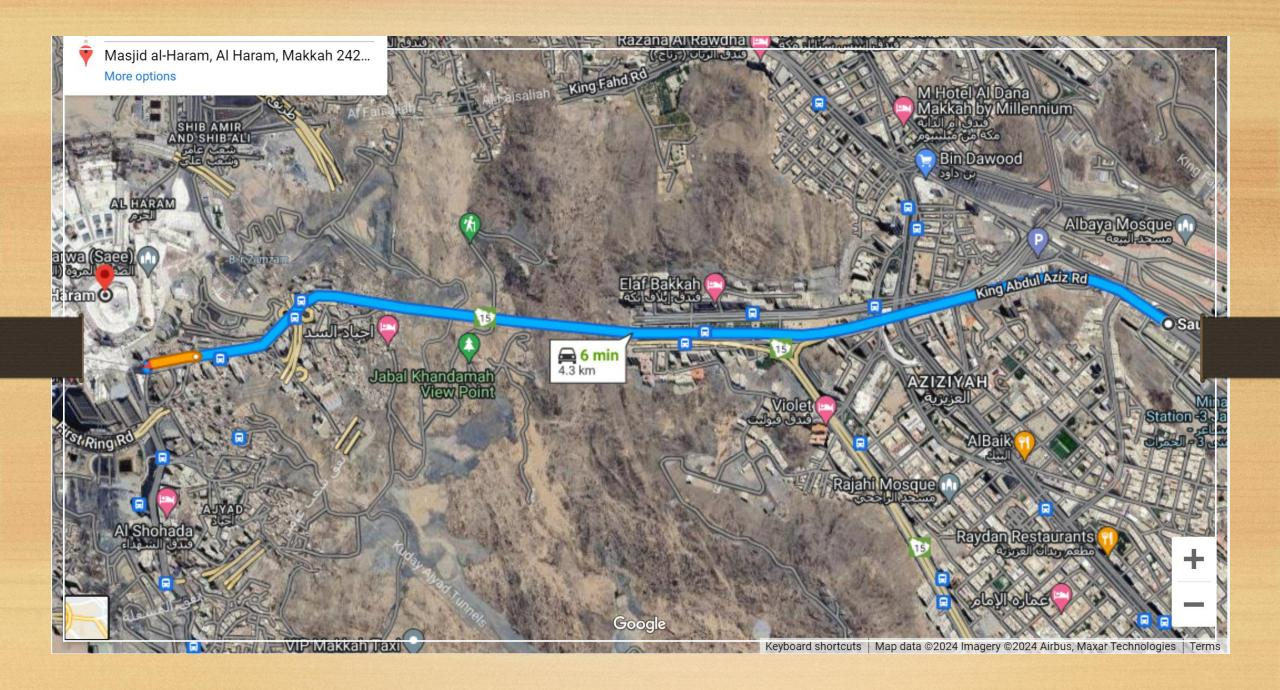
- We will pray Fajr at its time as a group. You will start hearing the azans at Fajr.
- After, we will clean up, we'll start walking to our camp at Mina from Muzdalifa, which is about, a **1 hour 30 mins** walk.
- If you wish to stay for the bus, we will coordinate, and you will have to wait for the bus (2-3 hrs).
- After you arrive at Mina, you can rest for an hour, get some food/breakfast.
- Then we will walk from Muaissam Camp to Jamarat which is about 1 hour and 15 mins.
- After stoning of Jamarat Aqaba, we have a few options (same as the other midnight group):
 - We can make the walk back to Mina
 - Go to our Hotel in Aziziyah (20-25 mins walk from Jamarat)
 - ❖ Get a hair cut & sacrifice is done for you by 8 AM or so.
 - Get out of ihram (minor state) and rest
 - ❖ Go To Makkah for Tawaf and Al Sa'ee (can delay to 11th/12th) (45 mins 1 hour walk)
 - ❖ After Tawaf and Al Sa'ee, you are out of Ihram completely.
 - * Take a public bus back to Mina or walk back to Aziziyah and then walk to Mina
 - You have to be back in Mina before Midnight and then stay the night
 - Same as the above but go directly to Makkah instead of resting and go to Makkah to do Tawaf al Ifada and Al Sa'ee immediately and then back to the hotel.
 - After hair cut, assuming sacrifice is done, you are out of ihram completely.

"Then let them end their untidiness and fulfill their vows and perform Tawaf around the ancient House."











Daily Itinerary – 6/6 [Day 10 - Evening]

Part 4

Friday, June 6th | 10th Dhul Hijjah | Day of Nahr (Eid)



Departing for Jamarat & Mina (After Asr / Maghrib)

- There are no breakfast and dinner during these days at the hotel. They are, however, are offered at Mina alhumdulillah. You do have the restaurants around the hotel.
- Please stay close (near the hotel) for Asr/Maghrib so you can be at the lobby on time.
- We will board our assigned buses and head to Muaissam Camp to stay the night.

Night at Mina

- After we arrive at Mina, we will walk to Al Muaissam Camp.
- We will continue the remembrance of Allah.
- ❖ We will pray Maghrib and/or Isha as it comes. We will not combine but will shorten.
- Imam Muamar will continue the talks and discussions at Mina. Please join the khayr!
- The dinner will be served at Mina and we will stay for the night.

Daily Itinerary – 6/7 [Day 11]

Saturday, June 7th | 11th Dhul Hijjah | Day of Tashreeq



Fajr & Dhuhr at Mina

- We will pray Fajr & Dhuhr as it comes at Mina.
- We will also have breakfast and lunch at Mina.

☐ Jamarat (Stoning) [21 Pebbles]

- After Dhuhr, we will proceed to Jamarat to throw the pebbles.
- After the throwing, instead of coming back, we now have the option to go to our hotel, then Makkah, or stay in Mina until the next day instead for good after Jamarat.
- If we do go back, it will be a similar itinerary to the Day of Eid (Nahr). After Maghrib we will come insha' Allaah with the bus or simply walk back before midnight iA.

Night at Mina

- We will continue the remembrance of Allah.
- We will pray Maghrib and/or Isha as it comes. We will not combine but will shorten.
- For those who went to Makkah, insha' Allaah they should be back before midnight.
- The dinner will be served at Mina and we will stay for the night.



Daily Itinerary – 6/8 [Day 12]

Sunday, June 8th | 12th Dhul Hijjah | Day of Tashreeq



Fajr & Dhuhr at Mina

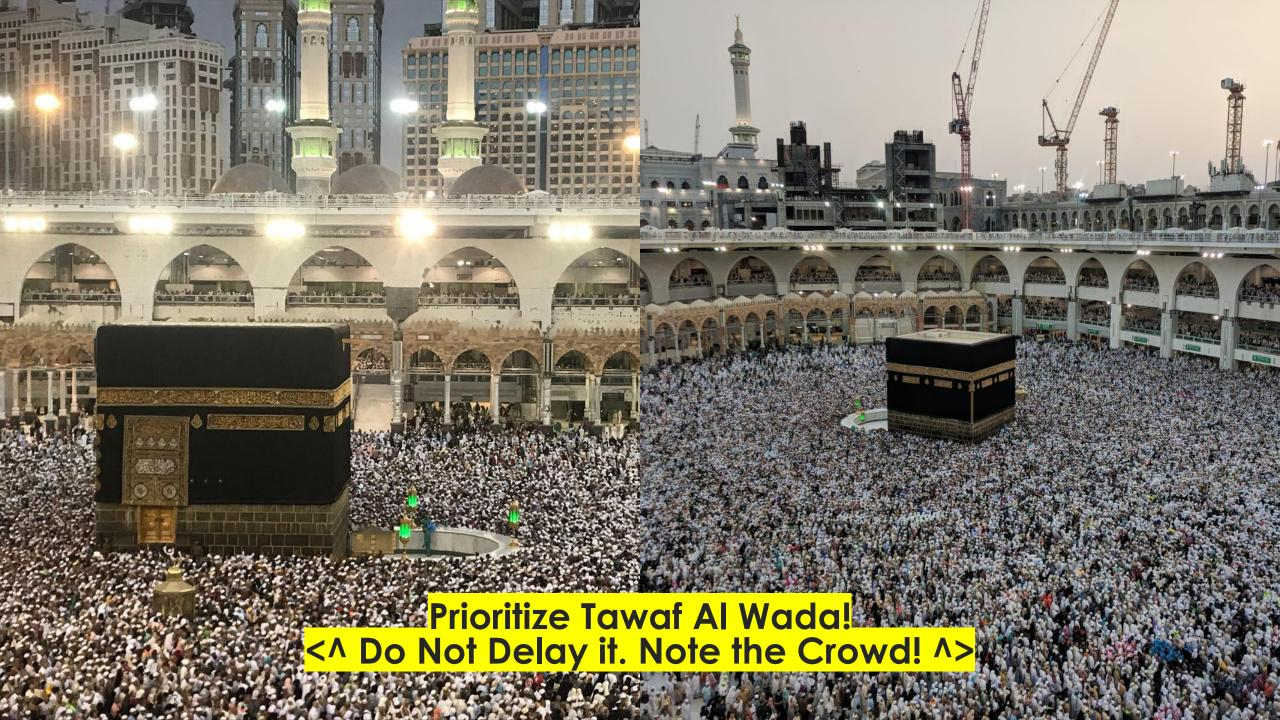
- We will pray Fajr & Dhuhr as it comes at Mina.
- We will also have breakfast and lunch at Mina.
- Jamarat after Dhuhr [21 Pebbles]
 - After Dhuhr and light lunch, we will cleanup in preparation to leave for Makkah.
 - We will not come back to our camps after today insha' Allaah. Unless you wish to stay until the 13th Dhul Hijjah.
 - **Bus Transfer:** There will be a bus to take us back to the hotel, but it will be near our camp. So, you'll have to come to the camp in order to board the bus.
 - * We'll then proceed to Jamarat to throw the pebbles and head to our hotel from there.
 - Those who want to come back, they can walk back insha' Allaah if they wish!
 - The only requirement for today is to leave before Maghrib if we are not staying for the 13th.
- Arriving at the Hotel
 - You can stay at the hotel or head to Makkah to pray there.
 - There should be shuttles running starting the 12th from the hotel to Makkah and back iA.

Daily Itinerary – 6/9 [Day 13]

Monday, June 9th | 13th Dhul Hijjah | Departure to USA



- Those still in Mina for 13th Dhul Hijjah.
 - Pray Fajr & Dhuhr as it comes at Mina.
 - After Dhuhr, go to Jamarat to throw the 21 pebbles and then walk to the hotel after.
- ☐ Final Day in the Surrounding Vicinity of Makkah
 - This is our final day this area. Breakfast and dinner are provided at the hotel.
 - This is your day aH, go the haram using shuttles, and may Allah accept from us all!
- ☐ Last Rite: **Tawaaf Al Wada**
 - Please make sure you do the tawaf al wada today as early as possible.
 - Pro Tip: Haram will be packed all day as many hujjaj have the same itineraries as ours. We recommend completing it this afternoon or after Isha. The later it is the more risk that you may miss the Tawaf Al Wada all-together. DO NOT TAKE THE RISK!
 - Our flight back to the USA is at 9:25 AM. We will be leaving for the airport around 3:25 AM. You really don't have the time. So earlier the better.



Daily Itinerary – 6/10 [Day 14]

Tuesday, June 10th | 14th Dhu al-Hijjah | **Hajj Mabroor!**



Jeddah Airport

- Pro Tip: Be patient and if things are not organized, go with the flow insha' Allah!
- We want to leave for the airport about 6 hours earlier to be safe and avoid any checkpoints that can delay us.
- You will be requested to meet at the lobby at 3:00 AM for your designated bus.
- We will load and board the bus and proceed to Jeddah Airport.
 - We might also have a semi truck (cargo van) for the excess luggage.
- We will let you know the departure plan (e.g. luggage, zam zam, etc..) closer to this date.
- It will be about 2 hours journey to the Jeddah Airport.
- You may pick up a <u>free copy of Qur'an</u> at the Airport. There will be an Airport staff handing out Qur'ans the moment you go through security.
- The flight may get delayed so keep your cool and go with the flow insha'Allaah!
- And insha' Allah you take off safely back home, and with that...

Hajj Mabroor!

May Allah accept our Hajj and allow us to be His guest soon, Ameen.

